ISDA-Clarus RFR Adoption Indicator



Safe,

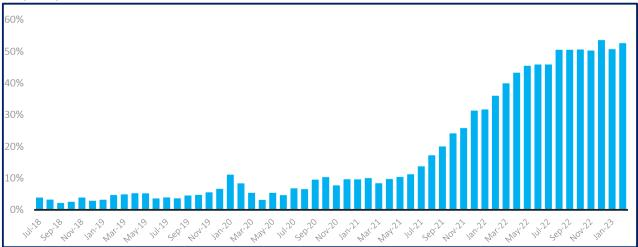
Now including CAD & SGD

February 2023

ISDA-Clarus RFR Adoption Indicator tracks how much global trading activity (as measured by DV01) is conducted in cleared over-the-counter (OTC) and exchange-traded interest rate derivatives (IRD) that reference the identified risk-free rates (RFRs) in eight major currencies.



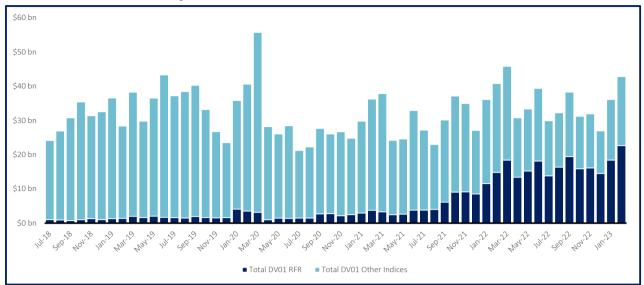
Chart 1: RFR Adoption Indicator: % of DV01 Transacted as RFR-linked IRD Products in AUD, CAD, CHF, EUR, GBP JPY, SGD, USD



Calculation: The sum of all DV01s for RFR-linked IRD products, including OTC and exchange-traded derivatives (ETD) for all eight currencies, divided by the sum of DV01s for all indices (both RFR and other indices) across all IRD products.



Chart 2: Total IRD DV01 Traded per Month



Calculation: Total DV01 traded per month across all IRD products split by RFRs (including OTC and ETD) and all IRD products referencing other indices.

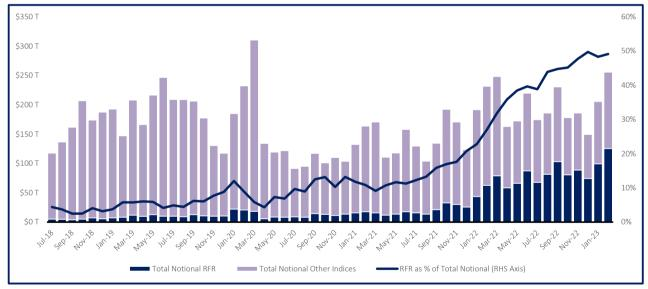


Chart 3: Total IRD Notional Traded per Month

Calculation: Total traded notional per month across all IRD products split by RFRs (including OTC and ETD) and all IRD products referencing other indices.



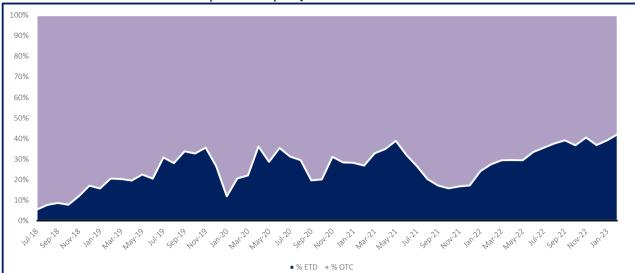
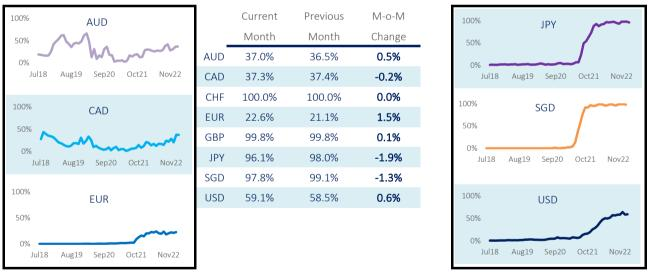


Chart 4: RFR-linked IRD DV01 Traded per Month Split by OTC and ETD

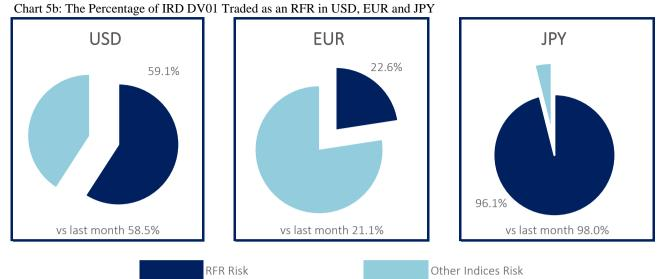
Calculation: The sum of DV01s for OTC RFR-linked IRD products across all six currencies divided by the sum of DV01s for OTC and ETD RFR-linked IRD products.

Chart 5a: The Percentage of DV01 per Currency Traded as an RFR-linked IRD Product



Calculation: The sum of DV01s for RFR-linked IRD products (OTC and ETD) per currency divided by the sum across all OTC and ETD IRD products (both RFR and other indices) per currency.





Calculation: Same data as in Chart 5a with the focus only on USD, EUR and JPY RFR. Please note that the average maturities of USD SOFR and EUR €STR OTC products are now calculated using a DV01-weighting.

Chart 6: The Percentage of RFR-linked IRD DV01 per Currency Traded with a Tenor Longer than Two Years



Calculation: The sum of DV01s for RFR-linked IRD products (OTC and ETD) per currency in the 5Y, 10Y, 30Y and 50Y tenors divided by DV01s for RFR-linked IRD products (OTC and ETD) per currency across all tenor buckets.



About ISDA-Clarus RFR Adoption Indicator

- Data is collected from all major CCPs that clear OTC and ETD IRD products in the eight currencies, including ASX, CME, EUREX, ICE, JSCC, LCH, TFX and TMX. Only cleared transactions are captured.
- Other indices include IBORs (AUD BBR-BBSW, CAD-CDOR, CHF LIBOR, EUR LIBOR, EURIBOR, GBP LIBOR, JPY LIBOR, SGD-SOR, TIBOR, Euroyen TIBOR, and USD LIBOR) and overnight rates (the effective federal funds rate (EFFR) and EONIA).
- RFRs include AONIA, CORRA, €STR, SARON, SOFR, SONIA, SORA and TONA.
- This data is standardized and collated to produce notional-equivalent volumes in six tenor buckets (based on duration of transactions).
- The notional data is converted into a maturity agnostic measure of risk, DV01.
- Notional volumes are collected in millions of USD-equivalent and converted to DV01 on the USD curve.
- The measures of volumes are extremely broad, covering many OTC IRD products (interest rate swaps, overnight index swaps, forward rate agreements and basis swaps), as well as short-term interest rate futures contracts.
- RFR volumes are measured across both swaps and futures.
- A whitepaper detailing the exact methodology can be found here.
- To access interactive charts and export the data, click here.



ABOUT ISDA

Since 1985, ISDA has worked to make the global derivatives markets safer and more efficient. Today, ISDA has more than 1,000 member institutions from 79 countries. These members comprise a broad range of derivatives market participants, including corporations, investment managers, government and supranational entities, insurance companies, energy and commodities firms, and international and regional banks. In addition to market participants, members also include key components of the derivatives market infrastructure, such as exchanges, intermediaries, clearing houses and repositories, as well as law firms, accounting firms and other service providers. Information about ISDA and its activities is available on the Association's website: www.isda.org. Follow us on Twitter, Linkedin, Facebook and YouTube.

For questions on ISDA Research, please contact:

Olga Roman Head of Research International Swaps and Derivatives Association, Inc. (ISDA) Office: 212-901-6017 oroman@isda.org

ABOUT CLARUS

Clarus Financial Technology is a data, research and software provider to derivatives markets. Clarus provide the tools and insights required by market participants to adapt to new and evolving regulatory landscapes. Clarus pride themselves in staying in touch with current market conditions to better inform product initiatives. As a result Clarus maintain a high quality blog at clarusft.com with over 8 years of articles covering topics from clearing and market share data to financial engineering.

The RFR Adoption Indicator and all associated data are built exclusively using Clarus microservices, a cloud hosted service that is accessible via any programming language.

www.clarusft.com | Data, Analytics & Research for Derivatives |© 2020 CLARUS FINANCIAL TECHNOLOGY LTD. ALL RIGHTS RESERVED | Data sourced from CCPs via the ccpview.clarusft.com API | For permission to further licence this data in any form, please contact info@clarusft.com. Built using microservices.clarusft.com.